

Using the Advanced Dental Admission Test (ADAT) for Admission Purposes: A Guide for Advanced Dental Education Programs



ADA American Dental Association®

America's leading advocate for oral health

211 East Chicago Avenue Chicago, Illinois 60611-2637 800.232.1694 ADA.org/ADAT

Using the Advanced Dental Admission Test (ADAT) for Admission Purposes: A Guide for Advanced Dental Education Programs

September 2018

©2018 American Dental Association. All rights reserved.

Table of Contents

Overview	2
Utilization of ADAT Results in Admission Decisions	3
Background	4
Content Development	4
Adjustments after the 2016 Administration	5
Evidence Supporting Use of the ADAT	5
ADAT Overall Scale (Critical Thinking in Dentistry)	6
Biomedical Sciences	6
Clinical Sciences	7
Data, Research Interpretation, & Evidence Based Dentistry	8
Administration of the ADAT	9
ADAT Eligibility	9
ADAT Administration Vendor and Testing Schedule	9
Official ADAT Results	10
ADAT Scale Scores	10
Scoring Model and Equating Procedures	11
Additional Guidelines for Interpreting and Applying ADAT Results	12
Normative Information	14
Concluding Comments	15
Appendix A: Frequency Distributions for ADAT Scale Scores: 2018	16
Appendix B1: Percentiles Associated with ADAT Scale Scores: 2018	20
Appendix B2: Percentiles Associated with ADAT Scale Scores: 2016-2018	22
Appendix C1: Descriptive Statistics for ADAT Scale Scores, by Specialty: 2018	24
Appendix C2: Descriptive Statistics for ADAT Scale Scores, by Specialty: 2016-2018	25
Appendix D1: Frequency Distributions for ADAT Overall Scales, by Specialty: 2018	27
Appendix D2: Frequency Distributions for ADAT Overall Scales, by Specialty: 2016-2018	28

Overview

The American Dental Association's (ADA) Advanced Dental Admission Test (ADAT) is designed to provide dental education programs with an additional means to assess program applicants' potential for success in advanced dental education.

The ADA's Department of Testing Services (DTS) implements the ADAT program under the auspices of the ADA's Council on Dental Education and Licensure (CDEL). The ADAT is administered at test centers operated by Pearson VUE.

The ADAT is composed of multiple-choice questions presented in English, and is developed according to established test specifications. The ADAT consists of three test sections covering the following areas: Biomedical Sciences; Clinical Sciences; and Data, Research Interpretation, & Evidence Based Dentistry.

This guide is intended to provide advanced dental education programs with information concerning the appropriate use and interpretation of ADAT results. Information is provided in the following areas:

- Utilization of ADAT Results in Admission Decisions
- History of the ADAT
- Evidence Supporting Use of the ADAT
- ADAT Content and Scales
- Administration of the ADAT
- ADAT Results Reporting and Interpretation
- Additional Guidelines for Interpreting and Applying ADAT Results

Additional information concerning the ADAT program is available online at <u>ADA.org/adat</u>. The ADAT website contains the ADAT Examination Guide, which provides further details concerning administration of the ADAT Program, as well as a set of practice test questions.

Utilization of ADAT Results in Admission Decisions

Use of the ADAT should take place within the context of advanced dental education programs' standard admission procedures. Each program differs in how admission decisions are made, and the specific tools available to support those decisions. The following provides general considerations for using ADAT results in admission decisions.

- Each program must make its own decision concerning how to use ADAT results.
- In making decisions as to how to use admission tools, including ADAT results, programs should carefully consider the following:
 - Program and school requirements
 - The knowledge, skills, abilities, and other characteristics (KSAOs) necessary to succeed in the program. This should also include characteristics and behaviors that can derail students and lead to failure, such as poor study habits and maladaptive traits.
 - o Available information to support admission decisions (i.e., admission tools).
 - The strengths and weaknesses of each admission tool, including:
 - information the tool provides relative to program requirements and the identified KSAOs
 - quality and accuracy of the information provided
 - evidence that supports the use of the tool
 - the extent to which information provided by the tool might be affected by factors unrelated to the KSAOs of focal interest
 - the extent to which the tool provides a fair and unbiased evaluation of candidate qualifications
 - legal defensibility of using the tool
 - the extent to which the tool permits the program to meaningfully compare the program relevant skills of candidates with different backgrounds (educational training, etc.)
 - The strengths and weaknesses of the set of admission tools utilized, including:
 - how information from different admission tools is weighted in decision making
 - how redundancy in the information provided by different tools is handled (e.g., via weighting)
 - any deficiencies that might be present (e.g., helpful or necessary information that may be lacking from the set of tools)
- Programs will differ in how they choose to use the ADAT.
 - Some programs may—in recognition of current challenges in comparing applicants across dental programs—choose to supplement the information from existing admission tools with ADAT results, in making candidate admission decisions.
 - Programs may weight ADAT results in accordance with results from a local (i.e., program-specific) validation study, or in accordance with other information available to the program concerning the relationship between ADAT scores and program performance.
 - Some programs may use ADAT results only in certain prescribed situations:
 - Situations where little additional information is available concerning candidate qualifications (e.g., no candidate information is available concerning GPA, class rank, or results from other standardized tests).
 - Situations where candidates are equally qualified, and there is a need to break a tie.
 - Some programs may simply collect data on ADAT performance without using it to inform individual admission decisions. Programs can then review the information, become comfortable with the insight provided, and then decide how best to use ADAT results in future years.

- Programs should not rely exclusively on ADAT results in making admission decisions. The ADAT should be used in conjunction with other admission tools that provide insight into candidate qualifications as they relate to core program requirements.
- Programs should decide on their approach, and then apply that approach consistently, in compliance with school and legal requirements.

History of the ADAT

Background

The ADA's decision to pursue development of advanced dental admission test was based on the conveyed needs of communities of interest. Some of those needs were stated in published articles (Fagin, Howell, Da Silva, & Park, 2014; Fagin, Howell, & Park, 2015), while others were expressed directly to the ADA.

Many advanced dental education programs communicated they were left in a difficult position when the Joint Commission on National Dental Examinations (JCNDE) transitioned to pass/fail reporting in 2012. The JCNDE had made this decision for a variety of reasons, one of which was that the NBDE had never been validated for admission purposes, and thus its use within this context was questionable and posed a potential threat to NBDE test security. In the absence of NBDE scores, advanced dental education programs had little information available to compare the qualifications of candidates with differing educational backgrounds and experiences. The situation was exacerbated by the movement toward pass/fail grading at some dental schools. For programs caught in this precarious situation, ADAT results can provide valuable insight into candidate skills to inform decision making.

Content Development

The areas to be measured within the ADAT were preliminarily identified through review and analysis of the findings of an Advanced Dental Admission Test Task Force Report submitted to the ADA House of Delegates in September 2010. This report included findings from a survey on the evaluation and selection of applicants for positions in advanced dental education programs. This survey was conducted as part of the ADEA Future of Advanced Dental Education Admissions (ADEA/FADEA) project. In May 2014 ADA's Council on Dental Education and Licensure (CDEL) endorsed a creation of a business plan to develop the ADAT. The following October CDEL distributed survey to directors of advanced education programs to assess the demand for ADAT; the survey results were very positive. Thus, in November 2014 CDEL recommended that ADA pursue the development of ADAT. The final plan of development was approved by the ADA Board of Trustees in December 2014.

The ADAT test specifications concerning the Biomedical Sciences and Clinical Sciences test sections are based on the test specifications for the National Board Dental Examinations (NBDE) Parts I and II. As such, the ADAT relies on the content domain foundation established for these two examination programs (e.g., the practice analysis involving entry-level general dentists conducted for the NBDE Part II). ADAT content within the Biomedical and Clinical Sciences sections is proportionally reduced, relative to the NBDE specifications. ADAT test specifications for the Data, Research Interpretation, & Evidence Based Dentistry section were constructed based on TCC member input and guidance from the ADA Science Division and its Center for Evidence-Based Dentistry.

The test specifications for the ADAT are reviewed and approved by the Council on Dental Education and Licensure (CDEL) at its yearly meeting. CDEL's Dental Admission Testing Committee closely scrutinizes ADAT performance on an annual basis.

ADA reached out to its members seeking volunteers to help construct the ADAT in December 2014; the first Test Construction Committee (TCC) meetings for each section of the ADAT were convened in May 2015. TCCs relied on existing DTS Item Writing Guidelines, and also incorporated a new method of

presenting patient information (the Patient Box). A 100-item practice test was also created to help familiarize examinees with the ADAT.

Adjustments after the 2016 Administration

The ADAT Program instituted several changes to the ADAT based on findings obtained in 2016. Most notably, the Principles of Ethics & Patient Management (PEPM) section was not performing at desired psychometric levels and from a content perspective did not appear to be truly meeting the needs of advanced dental education programs. Thus, several changes were made to the exam structure and test specifications. First, the PEPM scale was eliminated as a separate reportable scale. PEPM items still appear on the exam but are now incorporated into the Clinical Science (CLI) section. Second, due to the elimination of the PEPM scale, the number of items in the CLI section and Data, Research and Interpretation, and Evidence Based Dentistry (DRI) section were increased. Twenty (20) of the thirty (30) items in the 2016 PEPM scale were made available for use and incorporated into the CLI scale, while the remaining ten (10) items were made available for use in the DRI scale.

For more information about the ADAT adjustment after the 2016 administration, please refer to the 'Using the Advanced Dental Admission Test (ADAT) for Admission Purposes: A Guide for Advanced Dental Education Programs 2017' document, which is available at the following link: <u>A Guide for Advanced Dental Education Programs.</u>

Evidence Supporting Use of the ADAT

The following evidence supports use of the ADAT. Programs should carefully consider this information—as well as information and evidence supporting other available admission tools—in determining how best to approach use of the ADAT for admission purposes.

- ADAT test development, administration, and scoring are implemented by the ADA's Department of Testing Services (DTS), which employs a professionally trained staff that includes individuals with advanced degrees in Psychometrics, Educational Psychology, Industrial/Organizational psychology, and Leadership.
- DTS has implemented dental high stakes testing programs for decades, including the testing programs of the Joint Commission on National Dental Examinations.
- Due to their high stakes nature, the testing programs under the care of DTS have been subjected
 to, and withstood, intense scrutiny over time. All US dental boards currently accept the National
 Board Dental Examinations (NBDE) and the National Board Dental Hygiene Examination (NBDHE)
 as valid evidence that a candidate possesses the cognitive skills necessary to safely practice
 dentistry and dental hygiene respectively.
- Use of the ADAT is supported based on content validity evidence. ADAT items were written by dental subject matter experts, and other subject matter experts whose qualifications matched needs dictated by the test specifications.
- All ADAT TCC member qualifications are reviewed by CDEL
- Many of ADAT Test Construction Committee (TCC) members also write items for other high stakes examination programs (e.g., the National Board Dental Examinations).
- ADAT TCC members receive extensive training on how to develop valid and reliable questions. This includes training on fairness and sensitivity considerations in item writing.
- ADAT administrations occur under standardized testing conditions that are monitored closely.
 Deviations from standardized testing conditions are reported to the ADA's Department of Testing
 Services by the test administration vendor (Pearson VUE). Candidates who violate rules and
 regulations can incur severe penalties which include the voiding of scores and the imposition of
 mandatory wait periods.
- Window testing and delayed scoring/results reporting are employed, so that psychometric
 analyses can identify and address any potential issues with test items and the test performance in
 general.

- The practice of employing window testing and delayed reporting of scores is an accepted and valid
 means of test development, and was in fact pursued by the Joint Commission for decades, prior to
 the Joint Commission's transition to computer based test administration.
- Candidate performance data collected on the ADAT shows that the ADAT reliably distinguishes between candidates of varying skill levels.

The following sections provide additional information concerning ADAT content, administration, scoring, and reporting.

ADAT Content and Scales

ADAT candidates received the following scale scores:

- ADAT Overall (ADAT) (Critical Thinking in Dentistry)
- Biomedical Sciences (BIO)
- Clinical Sciences (CLI)
- Data, Research Interpretation, & Evidence Based Dentistry (DRI)

ADAT Overall Scale (Critical Thinking in Dentistry)

The ADAT overall scale provides an overall indication of how the candidate performed relative to all of the content areas presented in the ADAT. Descriptions of each of those content areas appears below.

Biomedical Sciences

This ADAT section focuses on cognitive skills involving the following subject areas:

BIOMEDICAL SCIENCES (80 Items)
Anatomic Sciences (20 items)
Gross Anatomy
Histology
Oral Histology
Developmental Biology
Biochemistry and Physiology (20 items)
Biological Compounds
Metabolism
Molecular and Cellular Biology
Connective Tissue
Membranes
Nervous System
Muscle
Circulation
Respiration
Renal

Oral Physiology
Digestion
Endocrines
Microbiology and Pathology (20 items)
General Microbiology
Reactions of Tissue to Injury
Immunology and Immunopathology
Microbiology, Immunology, and Pathology of Specific Infectious Diseases
Systemic Pathology
Growth Disturbances
Dental Anatomy and Occlusion (20 items)
Tooth Morphology
Pulp Cavity Morphology
Calcification and Eruption
Principles of Occlusion and Function
Clinical Considerations – Tooth Morphology and Anomalies

Clinical Sciences

This section of the ADAT focuses on cognitive skills involving the following disciplines:

CLINICAL SCIENCES (80 standalone and case-based items)
Endodontics
Operative Dentistry
Oral and Maxillofacial Surgery and Pain Control
Oral Diagnosis
Orthodontics and Pediatric Dentistry
Periodontics
Pharmacology
Prosthodontics
Principles of Ethics
Patient Management

With respect to Principles of Ethics, it should be noted that these questions do NOT directly measure professional ethics, or indicate whether a person will behave ethically. Rather, these questions provide information concerning whether a candidate can, for example, recognize the ethical principles that apply to particular situations, and how those situations could be handled in accordance with those ethical principles.

Data, Research Interpretation, & Evidence Based Dentistry

This section of the ADAT focuses on concepts taught within the framework of Evidence Based Dentistry. Within this framework, clinicians must know how to critically and systematically review research findings, understand basic methodological issues, and use this information to apply research findings in decision making involving their practice and specific patients. Thus, the focus of this scale rests entirely on methodology, interpretation, and application of research, as opposed to referencing specific findings (e.g., the effectiveness of fluoride in preventing caries) that emerged from this research base. Specific findings would instead be referenced in the Biomedical and Clinical Sciences section of the ADAT.

The following are core concepts in Evidence-Based Dentistry:

- Asking precise, structured clinical questions
- Finding the best evidence using currently available electronic resources
- Reading and critically evaluating research information
- · Understanding clinical trial design, such as therapy, diagnosis, and qualitative assessment
- Understanding and interpreting basic statistical information, such as descriptive statistics, odds ratios, risk reduction, and relative risk, to implement Evidence Based Dentistry appropriately in practice settings
- Using evidence based clinical guidelines, recommendations, and systematic reviews
- Implementing best evidence in clinical practice.

This section of the ADAT focuses on cognitive skills involving the following subject areas:

DATA, RESEARCH INTERPRETATION, & EVIDENCE BASED DENTISTRY (40 items)
Study Design
Data Analysis
Result Interpretation
Inference and Implication

Administration of the ADAT

Policies and procedures for administering the ADAT are presented in the ADAT Examination Guide, which is published on an annual basis. This guide is available at the following link: www.ada.org/adat.

ADAT Eligibility

Eligibility to take the ADAT is based on the candidates' training and their current status as a student or graduate.

Training	Enrollment Status	Action Required	Number of candidates in the 2018 administration
CODA	Current Student	School is responsible for approving the candidate's eligibility.	138
Accredited Dental School	Graduate	Candidate must send proof of graduation to DTS. Eligibility is approved after receipt of reasonable proof.	102
Non-Accredited	Current Student	Candidate requests an Educational Credential Evaluators (ECE) electronic report to certify status as a current dental student.	14
Dental School	Graduate	Candidate requests an ECE electronic report to confirm dental degree.	130

Note. A total of 384 candidates took the ADAT in 2018. Of them, one candidate, a graduate of a non-accredited dental school, took the test twice. Thus, a total of 385 administrations were made in 2018.

ADAT Administration Vendor and Testing Schedule

The ADAT is administered at Pearson VUE test centers in the United States, its territories (including Guam, Puerto Rico and the Virgin Islands), and in Canada. Administration occurs during predefined testing window indicated in the ADAT Examination Guide.

Time allowed for the ADAT by section and scheduled breaks availability is shown in the table below.

ADAT TESTING SCHEDULE				
Tutorial	15 minutes			
Biomedical Sciences (80 items)	95 minutes			
Break (optional)	10 minutes			
Clinical Sciences (80 items)	90 minutes			
Break (optional)	10 minutes			
Data, Research Interpretation, and Evidence- Based Dentistry (40 items)	45 minutes			
Post Test Survey (optional)	5 minutes			
Total Time	4 hours 30 minutes			

Candidates are prompted to review their answers in each section before taking a break or moving on to the next section when time permits. Once a candidate has begun a break, he or she is not allowed to return to the previous sections to view questions and/or change answers. Partial testing is not permitted; applicants are required to take all three sections of the ADAT.

In taking the ADAT, candidates agree to adhere to examination rules and regulations, which are described in the ADAT Examination Guide available on the <u>ADAT website</u>. Candidate behavior is closely monitored during test administration to confirm that rules and regulations are followed. Candidates who violate examination regulations are subject to severe penalties that include the voiding of scores and the imposition of mandatory wait periods.

ADAT Results Reporting and Interpretation

Official ADAT Results

The Official ADAT results were reported electronically within three to four weeks after the candidate took the examination. Test results were posted to the candidate's My Account page, and sent to advanced dental education programs selected on the candidate's ADAT application or in additional score report requests.

Official results were reported as ADAT scale scores. To assist with interpretation, the Score and Audit Information page at ADA.org/ADAT will be updated with a final report indicating scale scores and corresponding percentiles with respect to the overall candidate pool after the test window has closed.

Candidate percentiles were not provided in the DTS Hub and My Account. This is due to the interpretational challenges associated with percentiles (i.e., their dependence on the sample tested, and their inability to provide a fixed skill interpretation). In lieu of this candidate-specific information, the ADAT Program provides overall normative tables that can serve as a reference in understanding the skills of those who tested in a given year, and how candidates compare to each other (Appendices B1 and B2).

Results were provided electronically to all programs selected by the candidate. Many advanced dental education programs participate in the ADEA Postdoctoral Application Support Service (ADEA PASS) and benefit from the corresponding services provided. If a candidate requests their results be sent to any advanced dental education program, their results will also be made available to the ADEA PASS for use within this service. It should be noted that ADEA PASS is separate and distinct from the American Dental Association's Department of Testing Services, and therefore operates independent of the ADAT Program. For information concerning ADEA PASS test reporting policies, please contact the ADEA PASS directly (http://www.adea.org).

When ADAT results are reported, the candidate's full testing history is reported (i.e., test results for all testing attempts were listed). Once a candidate has taken any part of the ADAT, they cannot request the scores to be voided. In considering a candidate's performance across multiple testing attempts, the Department of Testing Services recommends that programs consider results from the most recent administration as these should provide the best insight into the candidate's current skills.

ADAT Scale Scores

Official ADAT scores are calculated based on a candidate's correct responses to items. ADAT results are reported in terms of scale scores. These scale scores are not raw scores (the number of correct answers). The conversion of raw scores to scale scores is accomplished using Item Response Theory procedures. Scale scores enable meaningful comparisons of performance between candidates tested across administrations. The ADAT program does not designate passing or failing scores.

ADAT scale scores range from 200 to 800. Higher scale scores in a specific area indicate higher cognitive skills in that area. A score of 200 is reported for any assigned test not taken. ADAT Scale Scores are presented in the following areas:

- Overall ADAT (Critical Thinking in Dentistry)
- Biomedical Sciences
- Clinical Sciences
- Data, Research Interpretation, and Evidence-Based Dentistry

Scoring Model and Equating Procedures

Scale scores for the four ADAT disciplines are calculated using Item Response Theory (IRT) and the Three-Parameter Logistic model (3-PL Model, Birnbaum 1968). In providing an estimate of candidate skills, the IRT 3-PL Model takes into account the following:

- The difficulty level of each test item
- The quality of each test item (item discrimination)
- The impact of guessing on item performance

The ADAT does not penalize candidates for guessing. However, the scores are statistically adjusted based on the item's susceptibility to guessing. This practice increases the precision and accuracy of skill determination.

Each administered ADAT includes items that enable the Department of Testing Services to place different forms of the test on a common measurement scale, thereby adjusting the forms for differences in difficulty level. Because of this adjustment, scores have the same meaning regardless of the test form that was administered.

Although the ADAT consists of 200 questions in total, some items do not contribute to examinee score. These items are considered as field test questions and are evaluated for their statistical performance and, if deemed appropriate, may be used on future test forms to refresh content, after statistics are collected on them. Candidates are not able to distinguish between questions which contribute to their score and these field test items.

Composite and Discipline Based Scales

The ADAT Overall scale is referred to as a composite scale, because it is calculated using scores from the discipline based scales. The ADAT Overall score is a weighted average of scale scores from the Biomedical Sciences, Clinical Sciences, and Data, Research Interpretation, & Evidence Based Dentistry scales. Weights are proportional to the number of items in each area, and the final score is rounded to the nearest ten.

The ADA's Department of Testing Services established the discipline based ADAT score scales so that they each had a mean of 500 and a standard deviation of 100 during the ADAT's first year of implementation. These scale properties (i.e., mean of 500 and standard deviation of 100) might be challenging to maintain over time, due to the fact that the population taking the ADAT could change substantially during the first few years of implementation. In short, as more and more advanced dental education programs use the ADAT, the level of skills of the overall candidate pool may shift based on the skills of those included. Programs should anticipate that recalibration of the score scale may be necessary in future years, as the population taking the ADAT changes.¹

¹ Recalibration re-centers the score scale and adjusts the score distribution so it takes on desirable properties. The examination's validity and reliability remains intact.

Interpretation of composite scale scores is slightly different from interpretation of discipline based scale scores. It is important to note that scores on the ADAT Overall scale have a narrower range than scores on the three discipline scales. While higher scores (e.g., 750 to 800) are possible on the ADAT Overall scale, such scores are more difficult to achieve and were in fact not observed in the 2018 sample.

A complete listing of the percentiles associated with ADAT scale scores from 2018 appears in the *Normative Information* section of this guide (see Appendix B1)

Additional Guidelines for Interpreting and Applying ADAT Results

Beginning in 2018 official ADAT results were released to candidates and programs three to four weeks after the candidate took the examination.

The following guidelines may be helpful for interpreting and applying ADAT results:

- Candidates may choose to take the examination more than once. Because the ADAT is a
 relatively new examination, and many candidates are experiencing it for the first time, it is
 recommended that programs reference the candidate's most recent results to best represent the
 candidate's skills.
- It is recommended that programs avoid employing cut scores with the ADAT during its first few years of use (e.g., admitting candidates with ADAT scores of "x" or above). Such a practice would be premature until programs have a stronger understanding of the cognitive skills associated with the various ADAT score levels.
- Until the preceding information becomes available, it is recommended that ADAT results be interpreted on a relative basis, as follows:
 - Candidates with higher scores on each scale have demonstrated stronger cognitive skills than candidates obtaining lower scores.
- Candidates with lower percentile standing on the ADAT may still be viable candidates for advanced dental education programs. If, for example, ADAT examinees are more highly skilled on average than those who do not take the ADAT, then their percentile standing within the general dental population may be considerably higher than one might think given their achieved ADAT percentile standing. This may be particularly true in the first years of ADAT availability, when less information is available to compare the pool of ADAT examinees with the total pool of advanced dental education candidates. In short, candidates with lower ADAT percentile standing should not be broadly interpreted as "poor candidates."
- When utilizing the percentile tables in Appendices B1 and B2, programs should be mindful of the
 fact that strictly speaking percentiles obtained across test administration periods (i.e., across norm
 groups) are NOT directly comparable. Comparison using percentiles within testing periods (within
 a given norm group) is useful and appropriate. DTS provides percentiles for 2018 and also 20162018 combined in case programs want to make the comparisons across all administrations of the
 ADAT.
- Candidates' percentile standing can and will change across test administration periods, even
 though a given candidate's performance on the examination remains the same. This is also why
 ADAT official results are provided in scale scores, which do not change and have the potential to
 take on fixed interpretations (i.e., a score of 'x' signifies a specific level of cognitive skills with
 respect to a particular content area of interest).
- When examining and comparing candidate performance, programs should use caution when
 interpreting differences in percentile standing. Differences in percentile standing communicate
 differences in candidate relative standing in the population tested, NOT the amount of difference
 between candidates in their underlying skills. For example, assuming the data are normally
 distributed, a five percent (5%) difference in percentile standing could correspond to a:
 - small difference in skills for candidates who fall in the middle of the distribution (e.g., 50th percentile).

- large difference in skills for candidates scoring in the tails of a distribution (e.g., 95th percentile).
- Use percentiles to understand candidates' relative standing within the population tested.
- Use scale scores to understand candidate skill levels, as well as differences between candidates in their underlying skills.
- Comparison of candidates who tested in different years is best made through comparisons of scale scores and percentiles (Appendices B1 and B2), which will be available for 2018 administrations in September 2018.
- DTS recommends that programs focus their attention on the ADAT Overall scale. This scale contains larger numbers of items and is therefore more reliable than scales containing fewer items (e.g., Data, Research Interpretation, & Evidence Based Dentistry).
- Do NOT overemphasize small differences in test scores.
- Do NOT simply rank order candidates and make selection decisions based on a top-down approach. This approach may disadvantage certain applicant groups.
- As a reminder, in making admission decisions programs should carefully consider a) the full set of KSAOs required for success in a program, in relation to program, school, and legal requirements, and b) the qualifications of candidates.
- Programs should let the above perspective help inform their decisions with respect to individual candidates.

ADAT Score Reliability

Reliability coefficient estimates for 2018 ADAT scale scores are given in the table below². Reliability coefficients can range from zero to one, with higher values indicating higher reliability.

Reliability coefficients for ADAT scale scores: 2018 (385 administrations)

ADAT Scale	Reliability
ADAT Overall (ADAT)	.91
Biomedical Sciences (BIO)	.78
Clinical Sciences (CLI)	.79
Data, Research Interpretation, & Evidence Based Dentistry (DRI)	.80

The Department of Testing Services recommends that candidates and programs focus their attention on the ADAT Overall scale. This scale is based on more items and is therefore more reliable than scales containing fewer items.

² The reliability coefficients are calculated from Item Response Theory (IRT) 3- Parameter Logistic (3PL) model estimates of candidate skill levels and their standard errors using the methods described by Sireci, Thissen and Wainer (1991) and Childs et al. (2004).

Normative Information

ADAT Scale Scores. Descriptive statistics for 2018 ADAT scale scores are provided in the table below. ADAT scale scores can range from 200 to 800.

Descriptive statistics for ADAT scale scores: 2018 (385 administrations)

Scale Type	Scale	Mean	SD	Min	Max
Composite	ADAT Overall (ADAT)	497.1	79.4	230	710
	Biomedical Sciences (BIO)	514.0	89.9	200	740
Discipline	Clinical Sciences (CLI)	480.9	92.1	200	720
Discipilite	Data, Research Interpretation, & Evidence Based	495.6	108.4	200	800
	Dentistry (DRI)				

Frequency distributions for the four ADAT scales from 2018 are presented in Appendix A. The horizontal axis of the figure shows the range of possible ADAT scale scores (200 to 800), the left vertical axis shows the percentage of the total each scale score was observed, the right vertical axis shows cumulative percent of scale scores (superimposed in black line on the graph).

2018 ADAT Percentiles. Appendix B1 presents the percentiles associated with scores on each ADAT scale, based on the 385 ADAT administrations in 2018. For each scale and scale score in Appendix B1, the corresponding scale score percentile can be interpreted as the percentage of ADAT 2018 candidates who achieved that scale score or lower. If a given scale score corresponds to a percentile of 88, for example, then 88% of ADAT 2018 candidates achieved the score of 88 or a lower score.

2016-2018 ADAT Percentiles. Appendix B2 presents the percentiles associated with scores on each ADAT scale, based on all 1,330 ADAT administrations occurring in 2016, 2017, and 2018. These percentiles are interpreted in a similar manner to the 2018 percentiles, except they rely on a broader normative group.

Normative Information, by Specialty. At the time of application to complete the ADAT, candidates indicate the programs to which they would like to send their results. Based on the programs selected, candidates can be classified into one or more specialty groups. Candidates who select programs from multiple specialties are classified all the selected. In 2018, two-thirds of the candidates who chose a program, applied to just a single specialty program.

Appendix C1 contains descriptive statistics for 2018 ADAT scale scores, by specialty. Appendix C2 contains descriptive statistics from 2106 through 2018 ADAT scale scores (combined), by specialty. Specialties are shown if they were selected by 25 or more candidates.

Appendix D1 contains frequency distributions for the 2018 ADAT Overall scale, by specialty, for those specialties selected by 80 or more candidates. Appendix D2 contains frequency distributions for the 2016 through 2018 ADAT Overall scale, by specialty, for those specialties selected by 80 or more candidates. The horizontal axis of the figure shows the range of possible ADAT scale scores (200 to 800), the left vertical axis shows the percentage of the total each scale score was observed for candidates choosing the specialty, the right vertical axis shows cumulative percent of scale scores (superimposed in black line on the graph).

As the ADAT program grows and additional candidates complete the examination, additional normative breakdown groups will satisfy the criteria indicated above (N≥25 for descriptive statistics, N≥80 for frequency distributions) and will thus be able to be presented.

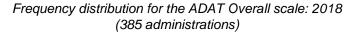
Concluding Comments

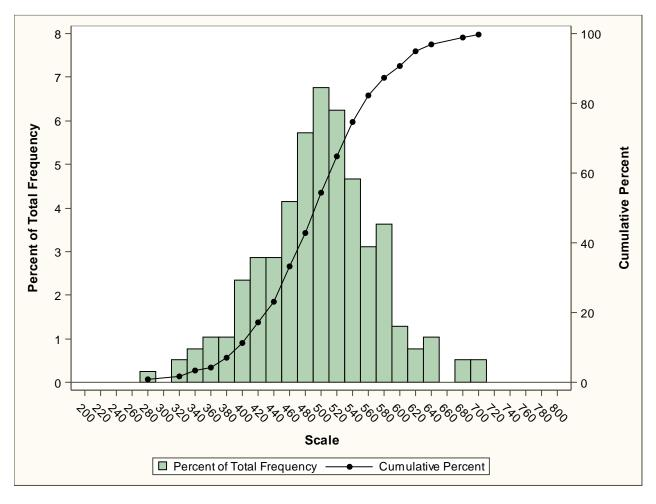
The American Dental Association is pleased to provide the Advanced Dental Admission Test for consideration by advanced dental education programs and communities of interest. For additional information concerning this examination program, please visit the ADAT website (www.ada.org/adat).

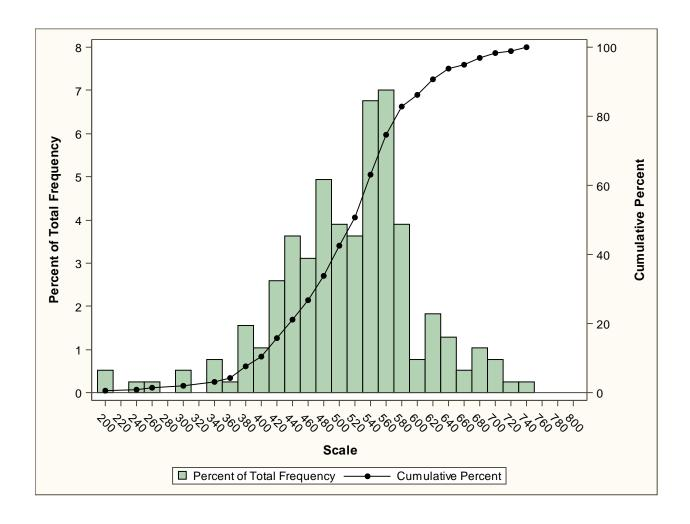
References

- Birnbaum, A. (1968). Some latent trait models and their use in inferring an examinee's ability. In F. M. Lord & M. R. Novick (eds.), Statistical Theories of Mental Test Scores (pp. 397- 472). Reading, MA: Addison Wesley Publishing.
- Childs, R.A., Elgie, S., Gadalla, T., Traub, R., & Jaciw, A.P. (2004). Irt-linked standard errors of weighted composites. *Practical Assessment, Research & Evaluation, 9*. Retrieved September 7, 2016 from http://PAREonline.net/getvn.asp?v=9&n=13
- Fagin A.P., Howell T.H., Da Silva J., & Park S.E. (2014). The impact on dental students of changes to the National Board Dental Examination grading system. Journal of Dental Education, 78(6), 813–822.
- Fagin A.P., Howell T.H., & Park S.E. (2015). Impact of the NBDE grading change on postgraduate admissions processes. Journal of Dental Education, 79(4), 362–368.
- Sireci, S.G., Thissen, D., & Wainer, H. (1991). On the reliability of testlet-based tests. *Journal of Educational Measurement*, 28, 237-247.

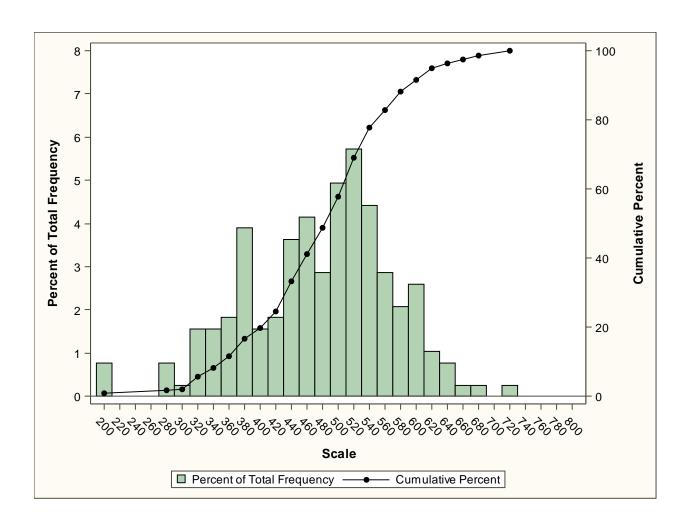
Appendix A: Frequency Distributions for ADAT Scale Scores: 2018

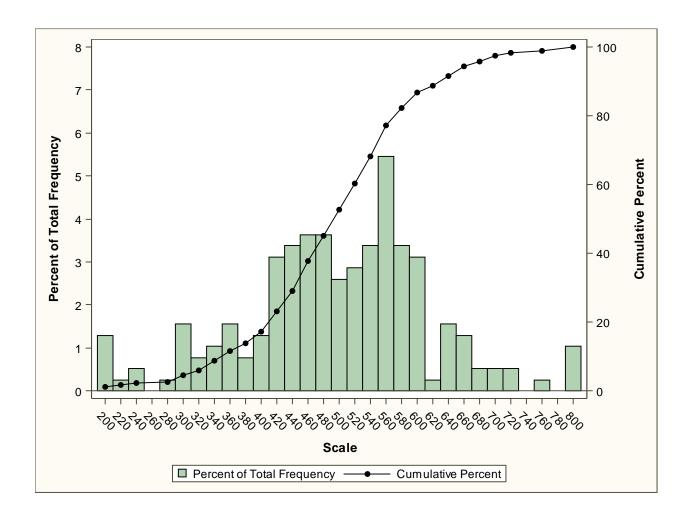






Frequency distribution for the Clinical Sciences scale: 2018 (385 administrations)





Appendix B1: Percentiles Associated with ADAT Scale Scores: 2018 (385 administrations)

ADAT=ADAT Overall; BIO=Biomedical Sciences; CLI=Clinical Sciences; DRI=Data, Research Interpretation, & Evidence Based Dentistry;

Scale Score	ADAT	ВІО	CLI	DRI
800				99
790				99
780				99
770				99
760				99
750				99
740		99		99
730		99		98
720		99	99	98
710	99	99	99	98
700	99	98	99	97
690	99	97	99	97
680	99	97	99	96
670	98	96	98	95
660	98	95	97	94
650	97	94	97	93
640	97	94	96	91
630	96	92	96	90
620	95	91	95	89
610	94	89	94	89
600	91	86	92	87
590	89	85	89	84
580	87	83	88	82
570	84	79	86	79
560	82	75	83	77
550	79	68	80	72
540	75	63	78	68
530	70	56	73	65
520	65	51	69	60
510	58	47	63	57
500	54	43	58	53
490	48	39	53	50
480	43	34	49	45
470	37	29	46	42
460	33	27	41	38
450	29	24	37	34
440	23	21	33	29
430	20	17	30	26
420	17	16	24	23
410	14	13	23	20
400	11	10	20	17

Scale Score	ADAT	ВЮ	CLI	DRI
390	9	9	18	16
380	7	8	17	14
370	6	6	13	13
360	4	4	12	12
350	4	4	10	10
340	3	3	8	9
330	3	3	7	8
320	2	3	6	6
310	2	2	4	5
300	2	2	2	5
290	1	2	2	3
280	1	2	2	3
270	1	2	2	3
260	1	2	2	3
250	1	1	1	3
240	1	1	1	2
230	1	1	1	2
220	1	1	1	2
210	1	1	1	2
200	1	1	1	1

Appendix B2: Percentiles Associated with ADAT Scale Scores: 2016-2018 (1,330 administrations)

ADAT=ADAT Overall; BIO=Biomedical Sciences; CLI=Clinical Sciences DRI=Data, Research Interpretation, & Evidence Based Dentistry

Scale Score	ADAT	ВЮ	CLI	DRI
800		99	99	99
790		99	99	99
780		99	99	99
770		99	99	99
760		99	99	99
750		99	99	99
740	99	99	99	99
730	99	99	99	99
720	99	99	99	99
710	99	99	99	98
700	99	98	99	98
690	99	97	99	98
680	99	97	98	97
670	99	96	98	97
660	98	95	97	96
650	98	94	96	95
640	97	93	95	94
630	96	92	94	92
620	95	90	93	91
610	94	89	91	89
600	92	86	89	87
590	90	85	87	85
580	88	81	85	83
570	85	78	82	80
560	81	74	78	76
550	77	69	75	72
540	73	65	70	67
530	68	60	66	63
520	62	56	61	59
510	55	51	56	55
500	49	47	51	51
490	43	43	47	46
480	39	38	44	42
470	33	33	39	38
460	30	30	35	33
450	25	27	31	30
440	20	23	27	26
430	17	20	24	23
420	14	18	20	21
410	11	15	18	18
400	9	11	15	16

Scale Score	ADAT	ВЮ	CLI	DRI
390	7	10	13	13
380	5	8	11	11
370	4	6	8	10
360	3	5	7	9
350	2	4	6	8
340	2	4	5	7
330	2	3	4	6
320	2	3	4	5
310	1	2	3	4
300	1	2	2	3
290	1	1	2	2
280	1	1	1	2
270	1	1	1	2
260	1	1	1	2
250	1	1	1	2
240	1	1	1	1
230	1	1	1	1
220	1	1	1	1
210	1	1	1	1
200	1	1	1	1

Appendix C1: Descriptive Statistics for ADAT Scale Scores, by Specialty: 2018

	+	ADAT		ВІ	0	CLI		DRI	
Specialty	\mathbf{N}^{\dagger}	MEAN	SD	MEAN	SD	MEAN	SD	MEAN	SD
Advanced Education in General Dentistry, 12 Months	51	475.3	84.7	496.3	99.2	450.6	100.3	481.6	93.0
Advanced Education in General Dentistry, 24 Months	46	457.6	84.2	493.0	96.4	428.9	101.2	445.4	98.4
Endodontics	162	501.1	78.8	507.5	91.9	487.2	84.7	513.7	99.8
General Practice Residency, 12 Months	43	494.4	80.2	515.1	83.9	473.5	97.9	493.7	86.0
Orthodontics and Dentofacial Orthopedics	70	509.3	91.3	521.1	94.5	500.7	98.1	503.9	118.7
Orthodontics/Periodontics	38	505.8	98.0	525.5	111.3	493.9	98.3	491.3	117.7
Pediatric Dentistry	55	488.0	73.0	500.5	79.2	477.1	90.1	487.3	100.1
Periodontics	38	502.4	92.5	525.5	101.3	488.2	99.3	484.2	115.7
Prosthodontics	26	470.8	96.5	491.2	94.2	461.2	106.1	448.8	122.9

Note. ADAT=ADAT Overall, BIO=Biomedical Sciences; CLI=Clinical Sciences, DRI=Data, Research Interpretation, & Evidence Based Dentistry; Norms are presented only for specialties selected by 25 or more candidates.

[†]Represents the number of candidates who reported interest in the specialty. Candidates could pick multiple specialties.

Appendix C2: Descriptive Statistics for ADAT Scale Scores, by Specialty: 2016-2018

SPECIALTY		ADAT		BIO		CLI		DRI	
		MEAN	SD	MEAN	SD	MEAN	SD	MEAN	SD
Advanced Education in General Dentistry, 12 Months	210	496.0	80.6	512.2	99.4	485.8	96.9	488.1	103.7
Advanced Education in General Dentistry, 24 Months	133	477.5	89.6	516.2	102.8	453.5	108.0	452.9	113.8
Dental Anesthesiology	36	480.3	89.9	521.4	128.6	460.8	103.9	439.2	86.7
Dental Public Health	40	462.0	84.2	508.5	113.0	430.5	103.9	434.5	91.7
Endodontics	353	501.2	76.8	505.8	94.6	493.4	90.1	507.5	99.1
General Practice Residency, 12 Months	211	505.2	78.7	520.1	96.7	492.3	96.7	501.4	105.5
General Practice Residency, 24 Months	99	489.8	91.8	521.5	105.9	469.2	111.0	469.0	109.9
Oral and Maxillofacial Surgery Clinical Fellowships Cosmetic	25	482.8	89.8	533.6	109.3	462.8	103.4	432.4	97.5
Prosthodontics/Maxillofacial Prosthetics	40	487.0	85.6	533.3	104.9	460.8	99.5	453.3	101.8
Oral and Maxillofacial Pathology	29	472.8	76.5	533.1	88.0	438.3	99.0	429.3	87.0
Oral and Maxillofacial Radiology	34	472.6	75.9	520.9	93.6	444.4	97.7	439.7	85.1
Oral and Maxillofacial Surgery	68	480.6	85.6	515.6	108.0	455.3	103.8	460.3	105.6
Oral Medicine	38	470.0	83.0	515.8	104.9	440.3	98.0	438.2	92.8
Orofacial Pain	33	483.6	78.5	541.5	98.3	456.4	94.5	430.3	88.1
Clinical Fellowship in Craniofacial and Special Care Orthodontics	42	487.4	86.0	539.0	110.4	456.7	98.9	449.3	94.7
Orthodontics and Dentofacial Orthopedics	353	519.9	75.5	528.1	94.8	516.7	87.2	513.4	99.9

Orthodontics/Periodontics	133	516.4	82.6	544.2	105.1	499.8	90.2	494.4	111.9
Pediatric Dentistry	372	494.9	68.3	498.2	91.7	490.3	87.3	490.9	83.1
Periodontics	106	495.8	83.5	525.4	104.1	479.8	96.1	468.6	107.5
Prosthodontics	80	475.6	90.2	500.0	107.2	467.3	103.3	447.9	112.1

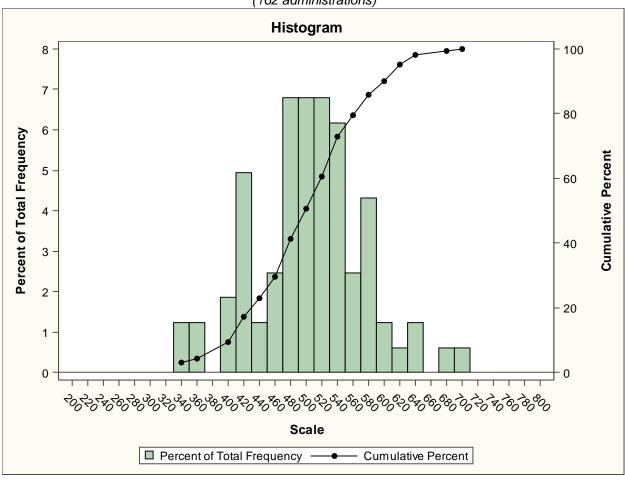
Note. ADAT=ADAT Overall, BIO=Biomedical Sciences; CLI=Clinical Sciences, DRI=Data, Research Interpretation, & Evidence Based Dentistry; Norms are presented only for specialties selected by 25 or more candidates.

[†]Represents the number of candidates who reported interest in the specialty. Candidates could pick multiple specialties.

Appendix D1: Frequency Distributions for ADAT Overall Scales, by Specialty: 2018

Note: Frequency distributions are provided for specialties selected by 80 or more candidates.

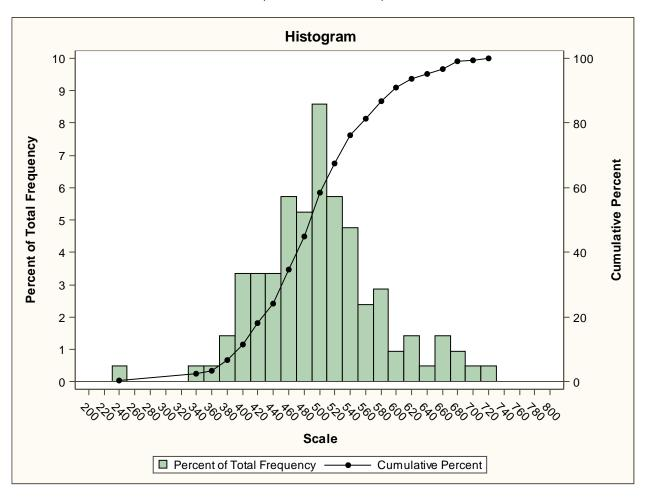
Frequency distribution for the ADAT Overall scale: 2018 Endodontics (162 administrations)



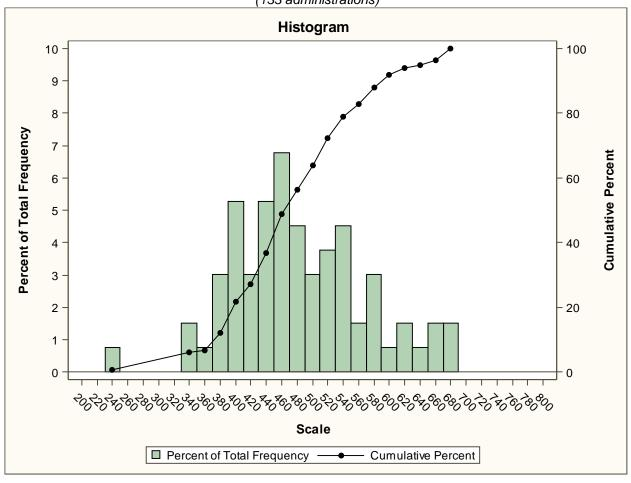
Appendix D2: Frequency Distributions for ADAT Overall Scales, by Specialty: 2016-2018

Note: Frequency distributions are provided for specialties selected by 80 or more candidates.

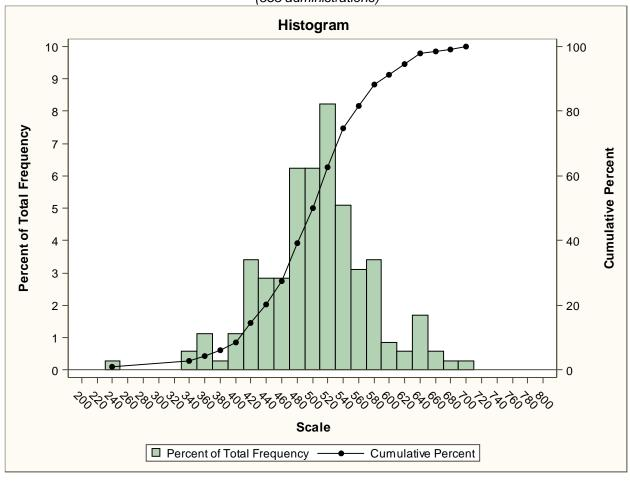
Frequency distribution for the ADAT Overall scale: 2016-2018 Advanced Education in General Dentistry, 12 Months (210 administrations)



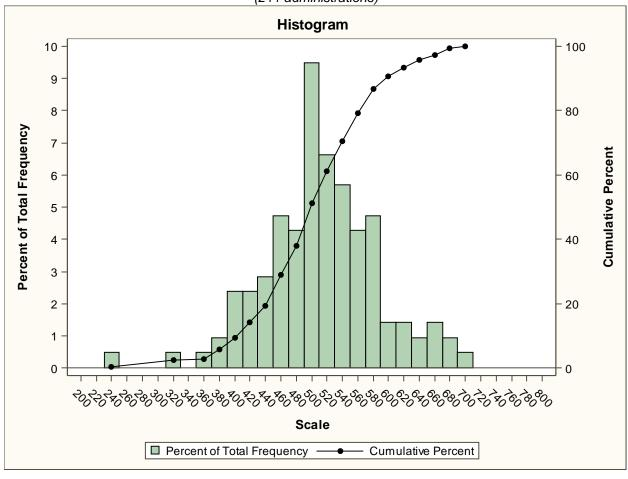
Frequency distribution for the ADAT Overall scale: 2016-2018 Advanced Education in General Dentistry, 24 Months (133 administrations)



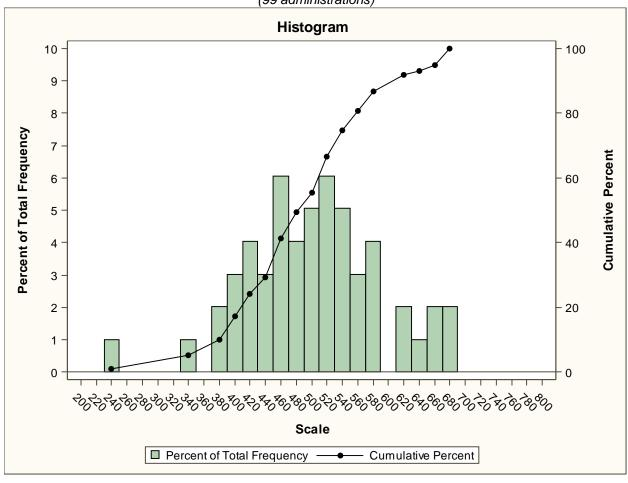
Frequency distribution for the ADAT Overall scale: 2016-2018 Endodontics (353 administrations)



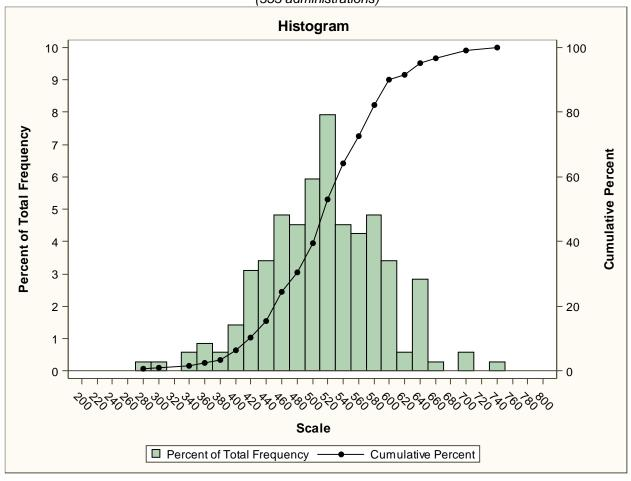
Frequency distribution for the ADAT Overall scale: 2016-2018 General Practice Residency, 12 Months (211 administrations)



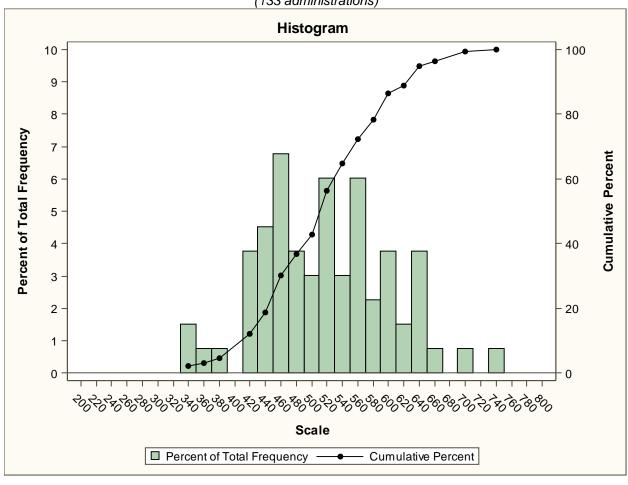
Frequency distribution for the ADAT Overall scale: 2016-2018 General Practice Residency, 24 Months (99 administrations)



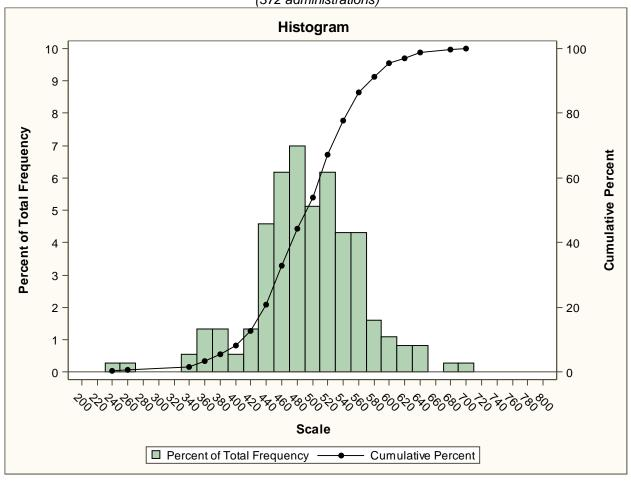
Frequency distribution for the ADAT Overall scale: 2016-2018 Orthodontics and Dentofacial Orthopedics (353 administrations)



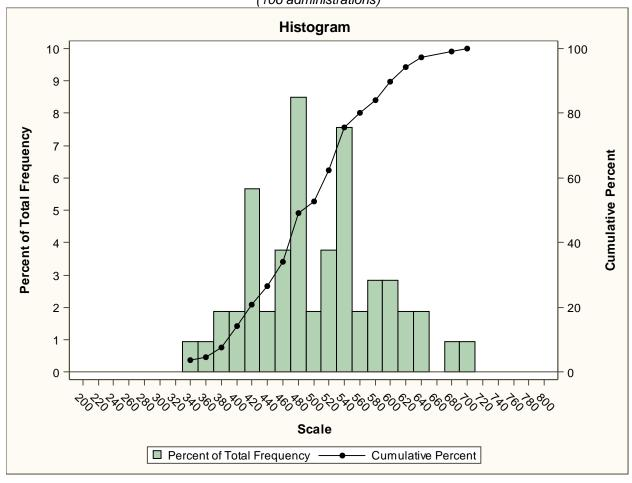
Frequency distribution for the ADAT Overall scale: 2016-2018 Orthodontics/Periodontics (133 administrations)



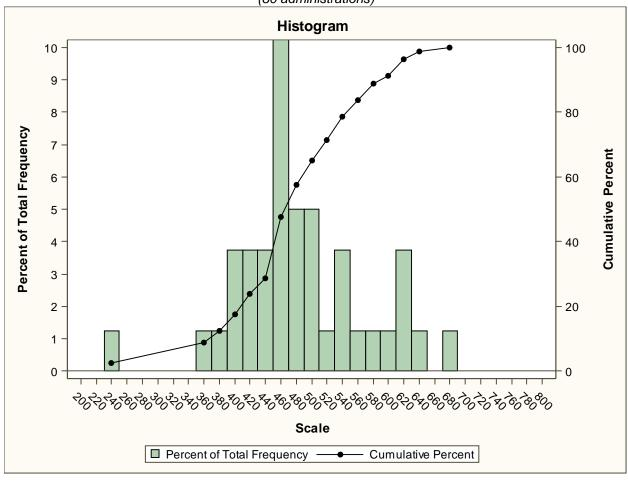
Frequency distribution for the ADAT Overall scale: 2016-2018 Pediatric Dentistry (372 administrations)



Frequency distribution for the ADAT Overall scale: 2016-2018 Periodontics (106 administrations)



Frequency distribution for the ADAT Overall scale: 2016-2018 Prosthodontics (80 administrations)



Advanced Dental Admission Testing Program 211 East Chicago Avenue Department of Testing Services Chicago, Illinois 60611- 2637

September 2018