PRACTICE- AND CLINICIAN-LEVEL DENTAL QUALITY MEASURE DEVELOPMENT REPORTS



Improving Oral Health Through Measurement

DENTAL QUALITY ALLIANCE: Practice- and Clinician-Level Quality Measure Development Reports

Report 3: Evaluation of Redos, Retreatments, and Recementations

NOVEMBER 2023

FOR COMMENT: DO NOT REFERENCE OR CITE IN ANY MANNER

DQA©

1 | Page

Table of Contents

Table of Contents	. 1
Background	. 3
Workgroup Charge	. 3
Report Purpose	. 3
Prior Work	. 3
Current Report Focus: Evaluation of Redos, Retreatments, and Recementations Methods Results	. 4
Workgroup Conclusions	. 5
Appendix 1: Redos, Retreatments, and Recementations Concepts Data	. 6

Background

The Dental Quality Alliance (DQA) approved a resolution that a workgroup be formed to explore the development of practice- and clinician-level dental quality measures. This workgroup reports to the DQA's Measure Development and Maintenance Committee (MDMC). This report is the **third** in a series of reports providing updates on measure development activities and findings.

Workgroup Charge

- **Resolved**, that a Workgroup reporting to MDMC be convened by the DQA Chair to explore the development of validated practice- and clinician-level quality measures using both clinical and patient-reported data; and be it further,
- **Resolved**, that the Workgroup include partners with access to data that could be used to validate any potential measures developed by the Workgroup.

Report Purpose

The purpose of this report is to present the results of evaluating various measures under the broad provisional concept category of redos, retreatments or recementations. The workgroup evaluated the following specific concepts:

- Percentage of Fillings/Prefabricated Crowns requiring replacement;
- Percentage of Root Canals performed requiring retreatment;
- Percentage of Inlays/Onlays requiring recementation;
- Percentage of Posts & Cores requiring recementation; and
- Percentage of Implant/Abutment Supported Crowns requiring recementation.
- Percentage of Periodontal surgeries requiring revision.

Prior Work

The first report in this series, <u>Report 1: Project Introduction, Delphi & Excluded Measure Concepts</u> describes the environmental scan of existing measure concepts and measures, the consensus process used to evaluate concepts, and concept classification. During this process, the workgroup determined that it would first identify a starter set of measures calculated using claims data, because they have the highest feasibility for near-term implementation. Through the environmental scan, measures identified as potentially implementable with claims data. Measures were classified into one of four categories:

3 | Page

- Excluded concepts no further consideration for practice/clinician based measurement;
- 2) Roadmap concepts important but feasibility challenges;
- 3) **Provisional** concepts undergoing further evaluation to better understand the evidence base and extent of performance gaps; and
- 4) **Included** concepts will be specified and tested for a Starter Set of claims-based measures.

Provisional concepts reflected areas where the workgroup determined it needed more information to reach consensus. The second report, **Report 2: Subsequent/Advanced Procedure Following Initial Procedure**, focused on a category of provisional concepts where a subsequent, more advanced procedure was performed after an initial procedure. Examples include: i) a crown, endodontic, or extraction procedure on a tooth that was previously restored. In its evaluation, the workgroup considered the state of existing evidence, interpretability of the measures, whether there is a performance gap, the extent to which providers versus other factors influence the outcome, measurement burden, and the risk of adverse consequences.

For the concepts related to Advanced Procedure Following Initial Procedure, the workgroup's overall conclusion was that the various measure concepts under the category of advanced procedures should <u>not</u> advance to reliability testing for development as standardized quality improvement measures that can be used to enable comparisons between entities and over time. The workgroup determined that such measures best fit in the category of measures that can be used for <u>internal use</u> to identify practices or providers to identify levels of practice or clinician performance that might be deemed to be statistical outliers in order to spur further investigation to understand the reasons that a practice or clinician is a statistical outlier and whether practice or clinician modifications are warranted.

Current Report Focus: Evaluation of Redos, Retreatments, and Recementations

Methods

The workgroup began by evaluating existing data. One of the data partners, which has a large database of practice- and clinician-level dental claims data, provided data from existing reports for five specific metrics related to redos, retreatments, and recementations:

- Percentage of Fillings/Prefabricated Crowns requiring replacement;
- Percentage of Root Canals performed requiring retreatment;
- Percentage of Inlays/Onlays requiring recementation;
- Percentage of Posts & Cores requiring recementation; and
- Percentage of Implant/Abutment Supported Crowns requiring recementation.

4 | Page

Results

The data reviewed are contained in Appendix 1. All of the related measure concepts were evaluated for a 36-month follow-up time frame. The median rates ranged from 0% to 1.63%. The measure with the highest median rate of 1.63% was Percentage of Fillings/Prefabricated Crowns Requiring Replacement, indicating that 50% of providers had rates less than 1.63%. Moreover, for this same measure, 90% of providers had rates of less than 5%. For the other four measures, 90% of providers fell below the 90th percentile threshold rates that ranged from 0% to 1.83%. The patterns observed were similar to those observed for the Advanced Procedures concepts described in Report 2. Although no data were provided for the specific concept of "percentage of periodontal surgeries requiring revision," the workgroup, based on expert opinion, determined such a measure would have similar results.

Based on the low frequency of occurrence for the redo, retreatment, and recementation metrics evaluated, the workgroup determined that it was not necessary to develop detailed specifications and run additional data analyses to further evaluate these concepts.

Workgroup Conclusions

The workgroup determined that, similar to the Advanced Procedures concepts, the concepts of redos, retreatments, and recementations best fit in the category of measures that can be used in the identification of practices or providers with "statistical outlier" performance. Consequently, the workgroup reached the same overall conclusions:

Identification of statistical outliers, by itself, does not provide a clear indication of performance quality without further investigation; rather, statistical outlier status warrants additional study or analysis. Causation may be related to unique variation in practitioner performance, but it may also be related to unique variation in one or more input factors, resource factors, or external factors affecting clinical processes of care.

The various measure concepts under the category of redos, retreatments and recementations should <u>not</u> advance to reliability testing, at this time. The DQA prioritizes development of standardized measures to enable comparison between entities and over time, for the greatest public health impact. The Workgroup believes that all of the measure concepts reviewed in this report will increase measurement burden without concomitant public health impact.

Because the workgroup recognized the value of these concepts for internal use by organizations in assuring quality, it also determined that further consideration of how measures related to statistical outlier identification could be considered within an overall quality framework.

5 | Page

Appendix 1: Redos, Retreatments, and Recementations Concepts Data

Data were provided by a data partner with a large database of practice- and clinician-level dental claims data.

Measure: Percentage of Fillings/Prefabricated Crowns requiring replacement (within 36 months of initial placement)

Numerator:

Count of unique patient/tooth/surface combinations with D21xx, D23xx, or D2929-D2934 with subsequent D21xx, D23xx, or D2929-D2934

Denominator:

Count of unique patient/tooth/surface combinations with D21xx, D23xx, od D2929-D2934



Measure score (2% intervals)

% fillings/prefabricated crowns requiring replacement (within 36 mnths) Histogram: #/% of Providers in Measure Score Range

6 | Page

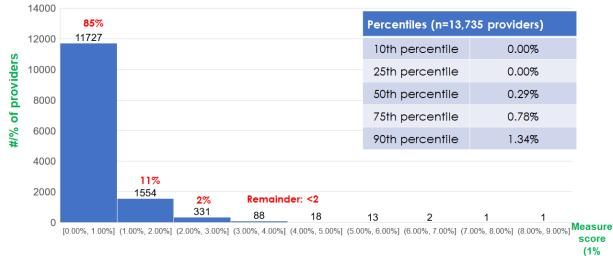
Measure: Percentage of Root Canals performed requiring retreatment or apicoectomies

Numerator:

Count of unique patient/tooth combinations with D3310, D3320, or D3330 with subsequent D3346, D3347, D3348

Denominator:

Count of unique patient/tooth combinations with D3310, D3320, or D3330



% of Root Canals performed requiring retreatment/apicoectomies Histogram: #/% of Providers in Measure Score Range

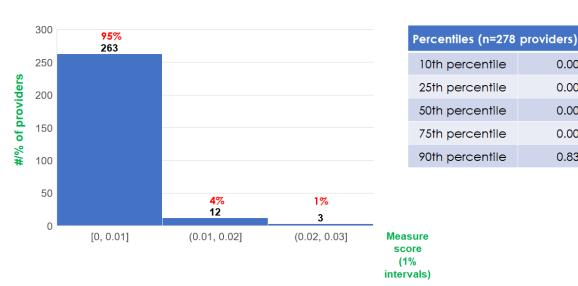
Measure: Percentage of Inlays/ Onlays requiring recementation

Numerator:

Count of unique patient/tooth combinations with D25xx or D26xx with subsequent D2910

Denominator:

Count of unique patient/tooth combinations with D25xx or D26xx



0.00%

0.00%

0.00%

0.00%

0.83%

% of Inlays/ Onlays requiring recementation Histogram: #/% of Providers in Measure Score Range

8 | Page

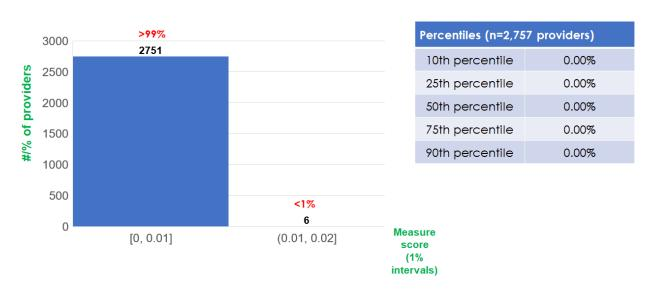
Measure: Percentage of Post & Cores requiring recementations

Numerator:

Count of unique patient/tooth combinations with D2952, D2953, D2954, or D2957 and subsequent D2915

Denominator:

Count of unique patient/tooth combinations with D2952, D2953, D2954, or D2957



% of Post & Cores requiring recementations Histogram: #/% of Providers in Measure Score Range

9 | Page

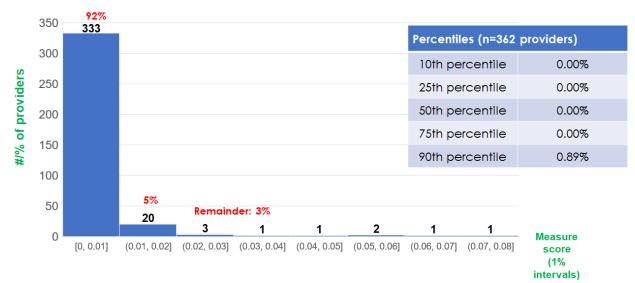
Measure: Percentage of Implant/Abutment Supported Crowns requiring recementations

Numerator:

Count of unique patient/tooth combinations with D6058, D6059, D6060, D6061, D6062, D6063, D6064, D6065, D6066, D6067, or D6094 with subsequent D6092 or D6197

Denominator:

Count of unique patient/tooth combinations with D6058, D6059, D6060, D6061, D6062, D6063, D6064, D6065, D6066, D6067, or D6094



% of Implant/Abutment Supported Crowns requiring recementations Histogram: #/% of Providers in Measure Score Range