

# **Economic Outlook and Emerging Issues in Dentistry Specialist Report - Week of January 16, 2023**

#### ADA American Dental Association®

## **About this Study**

To better understand the economic and operational conditions in dental practices and public health clinics over time, and to measure the impact of the COVID-19 pandemic and other emerging issues in dentistry, the ADA Health Policy Institute launched a tracking poll in January 2022. For this initial wave over the week of January 17, 2022, we invited nearly 80,000 dentists from across the U.S. to join a panel in which they will complete a survey once a month; over 3,000 have opted to participate.

This report features results from the latest wave of this study broken out by the following practice areas/specialties:

- General practice (GP)
- Pediatric dentistry (PED)

Additionally, results are reported for dentists that practice in public health settings (DiPHS), regardless of specialty. (Please note that this group should not be confused with dental public health specialists.) **Please note that we only include graphics representing at least 30 responses.** Because of this, we were not able to include results for the following specialties in this report: oral and maxillofacial surgery, endodontics, orthodontics and dentofacial orthopedics, periodontics, prosthodontics. The number of respondents in each practice area/specialty can be found at the end of this report.

This report was published in January 2023 by the American Dental Association's Health Policy Institute.

211 E. Chicago Avenue Chicago, Illinois 60611 312.440.2928 hpi@ada.org

For more information on other publications, products, and services, please visit our website, ADA.org/HPI.

## **Economic Confidence**

Looking ahead to the next six months, how confident are you in the recovery of:

#### **General Practice**

1029 Responses

Your particular dental practice?	26.3%	37.3%	19.3%	14.0%
The dental care sector in general?	15.2%	43.7%	21.8%	16.3%
The U.S. economy?	25.0%	20.9%	31.2%	18.6%
<ul> <li>Very confident</li> <li>Somewhat confident</li> <li>Neither confident nor skeptical</li> <li>Somewhat skeptical</li> </ul>				

#### **Pediatric Dentistry**

65 Responses

Your particular dental practice?	26.2%	40.0%	40.0%		7	.7% 7	.7%
The dental care sector in general?	16.9%	40.0%	23	3.1%	13.	8%	
The U.S. economy?	18.5%	30.8%	3!	5.4%		13.8	%

#### **Dentists in Public Health Settings**

Your particular dental practice?	37.3%	34.3%		19.4%	6 9.0%
The dental care sector in general?	17.9%	47.8%		23.9%	9.0%
The U.S. economy?	23.9%	29.9%	25.49	%	17.9%

# **Appointment Schedule**

How full was your dental practice's appointment schedule last week?

#### Mean % of schedule filled

Dentists in Private Practice

#### 1201 Responses



## Dentists in Public Health Settings



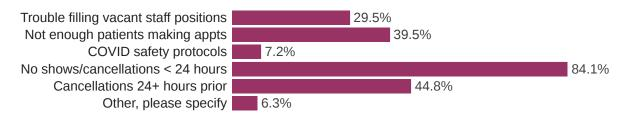


## **Factors Preventing a Full Schedule**

Which of the following factors prevented your dental practice's appointment schedule from reaching 100% last week? (Select all that apply.)

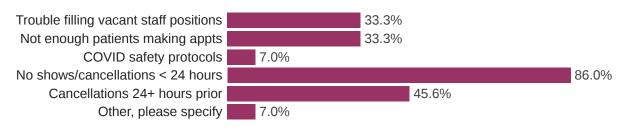
#### **General Practice**

859 Responses

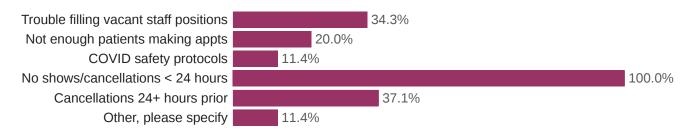


#### **Pediatric Dentistry**

57 Responses



#### **Dentists in Public Health Settings**



#### **Patient Wait Times**

[Owners only] Currently, how many business days does the average *patient of record* have to wait for an appointment (excluding emergencies)?

## Mean number of days

Dentists in Private Practice 1097 Responses



Dentists in Public Health Settings 67 Responses



[Owners only] Currently, how many business days does the average *new patient* have to wait for an initial appointment (excluding emergencies)?

## Mean number of days

Dentists in Private Practice 1097 Responses



Dentists in Public Health Settings 67 Responses



#### **Staff Recruitment**

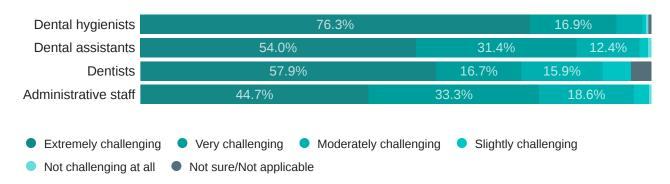
#### **General Practice**

Have you recently or are you currently recruiting any of the following positions in your dental practice?

1029 Responses



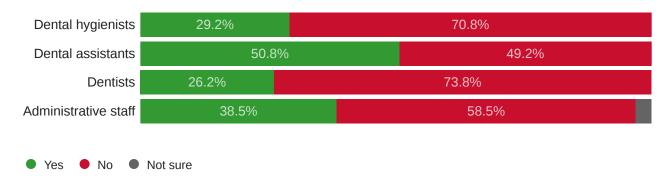
### How challenging has it been to recruit the position(s) below?



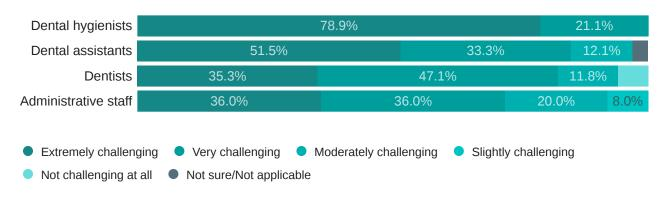
## **Pediatric Dentistry**

Have you recently or are you currently recruiting any of the following positions in your dental practice?

65 Responses



### How challenging has it been to recruit the position(s) below?



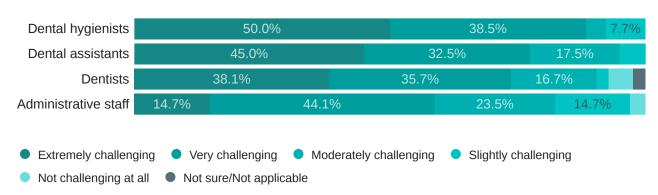
#### **Dentists in Public Health Settings**

Have you recently or are you currently recruiting any of the following positions in your dental practice?

67 Responses



### How challenging has it been to recruit the position(s) below?



## **Questions of the Week**

## **E-prescribing**

Do you use any e-prescribing methods for patient prescriptions (including antibiotics and pain management)?

Dentists in Private Practice 1209 Responses



Dentists in Public Health Settings



# [If not e-prescribing] What is the primary reason for NOT using e-prescribing to fill patient prescriptions?

Dentists in Private Practice 618 Responses



- My practice does not use electronic dental records
- My practice does not have the ability to e-prescribe with current software
- My practice has a waiver related to e-prescribing
   Other, please specify

## [If have a waiver] Please identify the type of e-prescribing waiver you have.

Dentists in Private Practice 80 Responses



Software is cost prohibitive
 Volume of medication prescribed
 Other, please specify



# **Economic Outlook and Emerging Issues in Dentistry Specialist Report - Week of January 16, 2023**

## ADA American Dental Association®

## Dentists in private practice

Specialty	Choice Count
General Practice (GP)	1,029
Pediatric dentistry (PED)	65
Periodontics (PERIO)	29
Oral and maxillofacial surgery (OMS)	27
Orthodontics (ORTHO)	26
Endodontics (ENDO)	18
Prosthodontics (PROS)	12
Dental anesthesiology (DENTANES)	1
Dental public health (DPH)	1
Orofacial pain (OROFPAIN)	1
Practice Setting	Choice Count
Dentist in private practice	1,209
Dentists in public health settings	68
Other occupation (please describe)	4