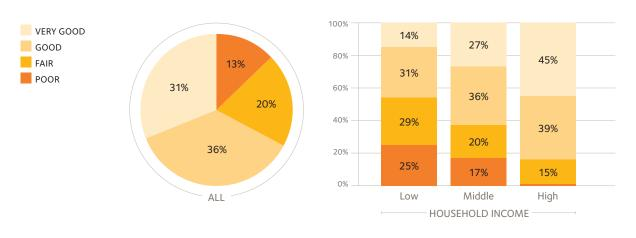
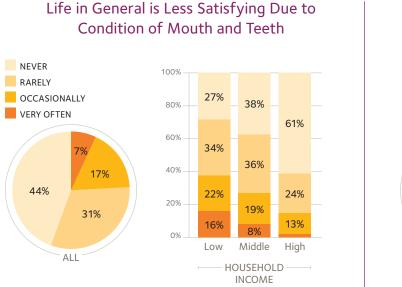
How do adults in Missouri view their oral health? This fact sheet summarizes select data on self-reported oral health status, attitudes and dental care utilization among Missouri adults as of 2015, by income level, based on an innovative household survey. For methods and sources, visit ADA.org/statefacts. For more information on the ADA Health Policy Institute, visit ADA.org/HPI.

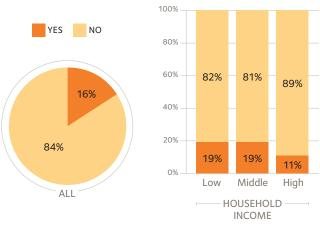


Overall Condition of Mouth and Teeth

1 in 4 low income adults say their mouth and teeth are in poor condition.

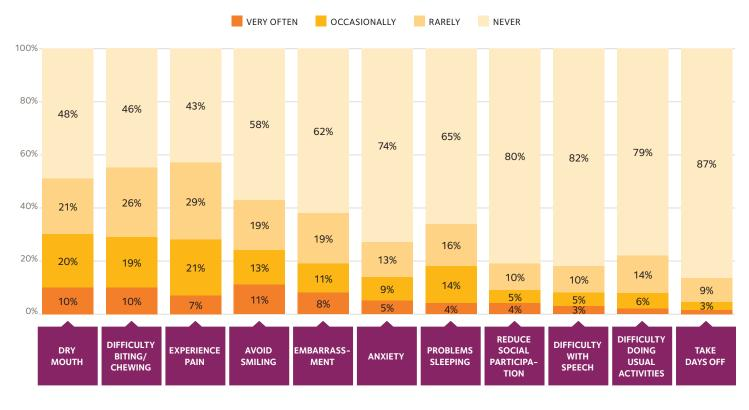


Appearance of Mouth and Teeth Affects Ability to Interview for a Job



HPI Health Policy Institute ADA American Dental Association[®]

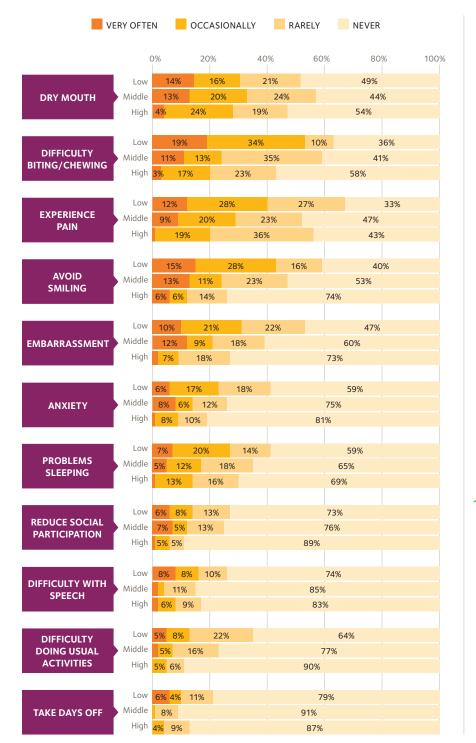
How Often Have You Experienced the Following Problems in the Last 12 Months Due to the Condition of Your Mouth and Teeth?





HPI Health Policy Institute ADA American Dental Association*

Problems Due to Condition of Mouth and Teeth, by Household Income



Low income adults are most likely to report having problems due to the condition of their mouth and teeth.



The top oral health problem for low income adults is **difficulty biting and chewing.**

43% of low income adults avoid smiling due to the condition of their mouth and teeth.

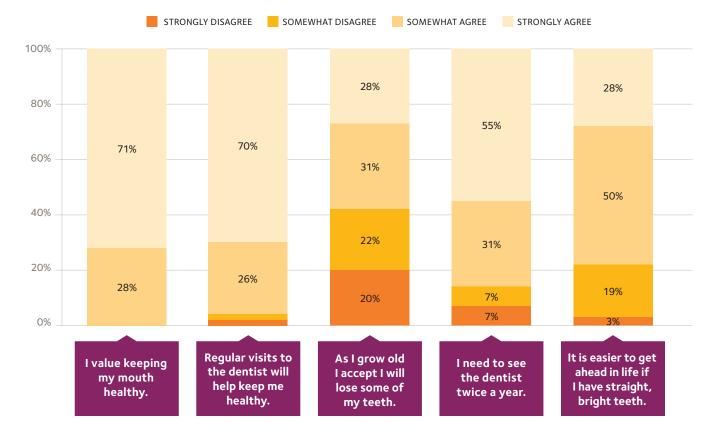


20% of high income adults experience pain due to the condition of their mouth and teeth.

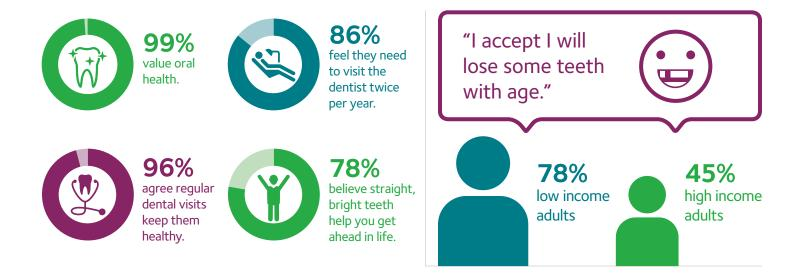


21% of middle income adults feel embarrassment due to the condition of their mouth and teeth.

14% of low income adults reduce participation in social activities due to the condition of their mouth and teeth.

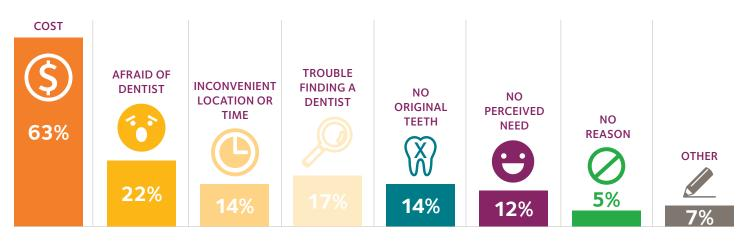


Attitudes Toward Oral Health and Dental Care

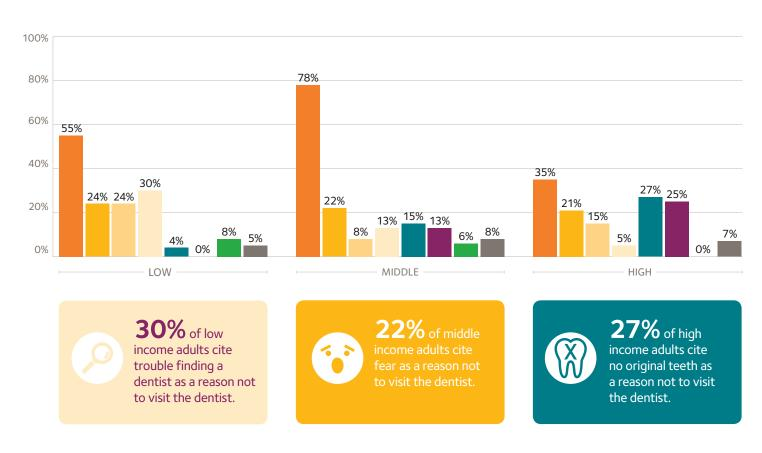


HPI Health Policy Institute ADA American Dental Association[®]

Reasons for Not Visiting the Dentist More Frequently, Among Those Without a Visit in the Last 12 Months



Household Income -



HPI Health Policy Institute ADA American Dental Association*