

ADA American Dental Association®

About this Study

To better understand the economic and operational conditions in dental practices and public health clinics over time, and to measure the impact of the COVID-19 pandemic and other emerging issues in dentistry, the ADA Health Policy Institute launched a tracking poll in January 2022. For this initial wave over the week of January 17, 2022, we invited nearly 80,000 dentists from across the U.S. to join a panel in which they will complete a survey once a month; over 3,000 have opted to participate.

The survey for the week of September 11, 2023 was sent to 3,301 panel members; 1,039 responded, for an adjusted response rate (excluding undeliverable email addresses) of 31.5%. The number of dentists by specialty and practice setting can be found at the end of this report.

This report features results from the latest wave of this study broken out by the following practice areas/specialties:

- General practice (GP)
- Pediatric dentistry (PED)

Additionally, results are reported for dentists that practice in public health settings (DiPHS), regardless of specialty. (Please note that this group should not be confused with dental public health specialists.) **Please note that we only include graphics representing at least 30 responses.** Because of this, we were not able to include results for the following specialties in this report: oral and maxillofacial surgery, endodontics, orthodontics and dentofacial orthopedics, periodontics, prosthodontics. The number of respondents in each practice area/specialty can be found at the end of this report.

This report was published in September 2023 by the American Dental Association's Health Policy Institute.

211 E. Chicago Avenue Chicago, Illinois 60611 312.440.2928 hpi@ada.org

For more information on other publications, products, and services, please visit our website, ADA.org/HPI.

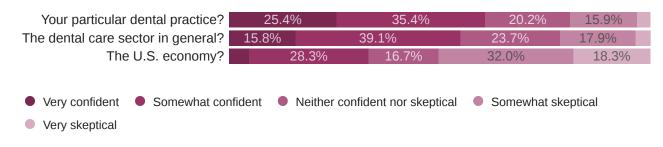


Economic Confidence

Looking ahead to the next six months, how confident are you in the recovery of:

General Practice

838 Responses



Pediatric Dentistry

50 Responses

Your particular dental practice?	18.0%	50.0%	16.0	% 10.0%
The dental care sector in general?	54.0%		26.0%	12.0%
The U.S. economy?	24.0%	28.0%	28.0%	16.0%

Dentists in Public Health Settings

Your particular dental practice?	30.29	%	41.3%	17.5%	
The dental care sector in general?	19.0%		47.6%	23.8%	9.5%
The U.S. economy?	9.5%	28.6%	23.8%	28.6%	9.5%



Appointment Schedule

How full was your dental practice's appointment schedule last week?

Mean % of schedule filled

Dentists in Private Practice



Dentists in Public Health Settings



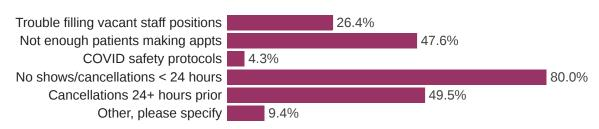


Factors Preventing a Full Schedule

Which of the following factors prevented your dental practice's appointment schedule from reaching 100% last week? (Select all that apply.)

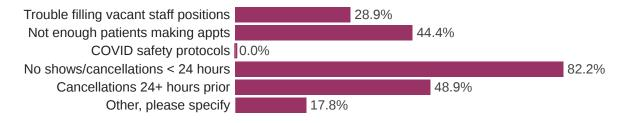
General Practice

715 Responses

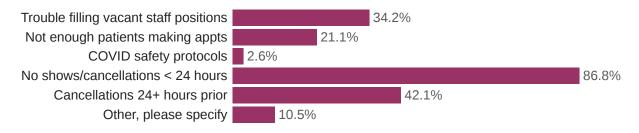


Pediatric Dentistry

45 Responses



Dentists in Public Health Settings





ADA American Dental Association®

Patient Wait Times

[Owners only] Currently, how many business days does the average *patient of record* have to wait for an appointment (excluding emergencies)?

Mean number of days

Dentists in Private Practice



Dentists in Public Health Settings





ADA American Dental Association®

Staff Recruitment

General Practice

Have you recently or are you currently recruiting any of the following positions in your dental practice?

838 Responses

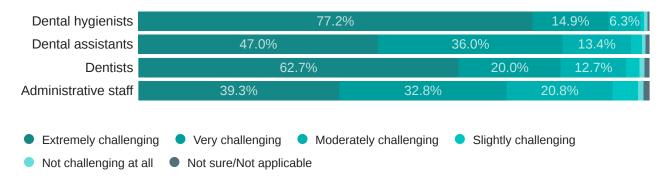


How challenging has it been to recruit the position(s) below?

485 Responses

• Yes

No



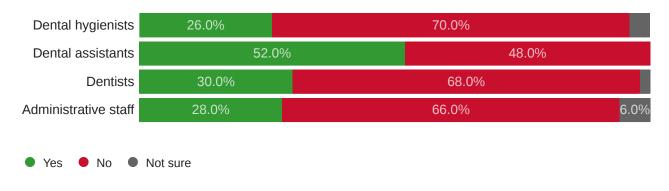


ADA American Dental Association®

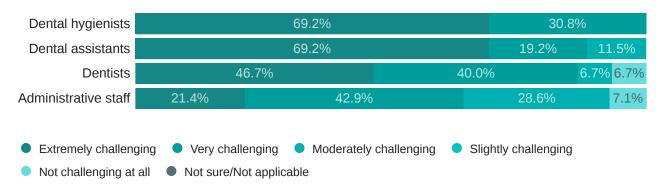
Pediatric Dentistry

Have you recently or are you currently recruiting any of the following positions in your dental practice?

50 Responses



How challenging has it been to recruit the position(s) below?

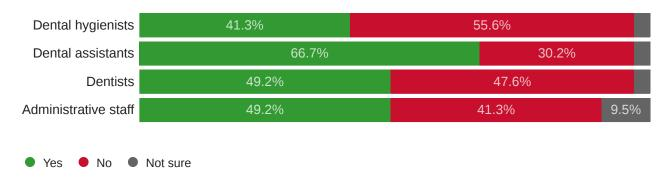




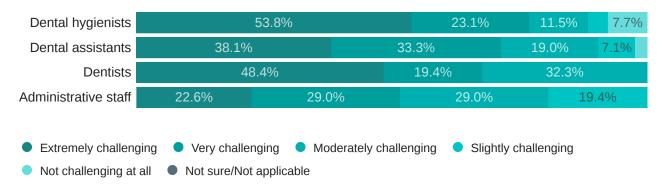
Dentists in Public Health Settings

Have you recently or are you currently recruiting any of the following positions in your dental practice?

63 Responses



How challenging has it been to recruit the position(s) below?





ADA American Dental Association®

Dentists	in	private	practice

Specialty	Choice Count
General Practice (GP)	814
Oral and maxillofacial surgery (OMS)	20
Endodontics (ENDO)	15
Orthodontics (ORTHO)	20
Pediatric dentistry (PED)	48
Periodontics (PERIO)	22
Prosthodontics (PROS)	4
Dental public health (DPH)	2

Practice Setting	Choice Count
Dentist in private practice	976
Dentist in public health setting	63